## DUNLOP

### DP-1275ZJ

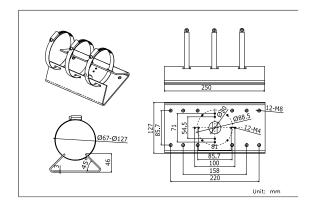
Vertical Pole Mount Bracket

# E

#### Features:

- For pole mounting
- The clasp is made of stainless steel
- Mounting board is made of aluminum die-casting alloy

#### Dimension:



А

#### Order Model:

DP-1275ZJ

#### Parameter:

-	
Model	DP-1275ZJ
Parameter	Vertical Pole Mount Bracket
Appearance	White
Range of	It can be used with some wall mount bracket
Application	Diameter of clamp: $\Phi$ 67mm-127mm
Material	Aluminum Alloy Q195
Dimension	127×46×250mm
Weight	1345g

#### Notice:

- The site of screw hole should be noticed when using with wall mount bracket
- Load capacity of pole should be more than 3 times the weight of camera and bracket
- Load capacity of clamp is 10KG

#### Installation Step:

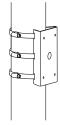
 Contrarotate the rotary knob and open the clamp



② Thread the clamp through the hole of mounting board

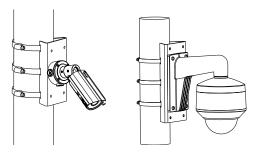


③ Clasp the clamp around the pole and rotate the rotary knob clockwise for tightening



A: Rotary knob

This bracket can be used with some wall mount bracket to realize vertical pole mount, which is as followed:



Note: The actual bracket may vary from the picture above.